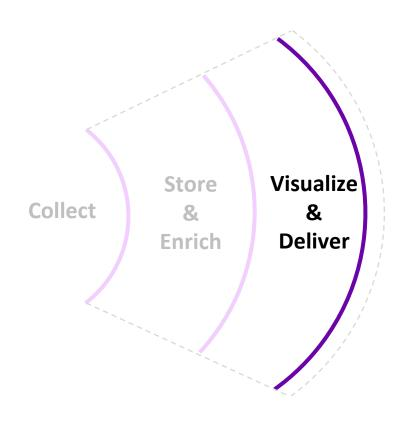
SEPTEMBER 2022

PI System Demo

AVEVA Product Specialist Team

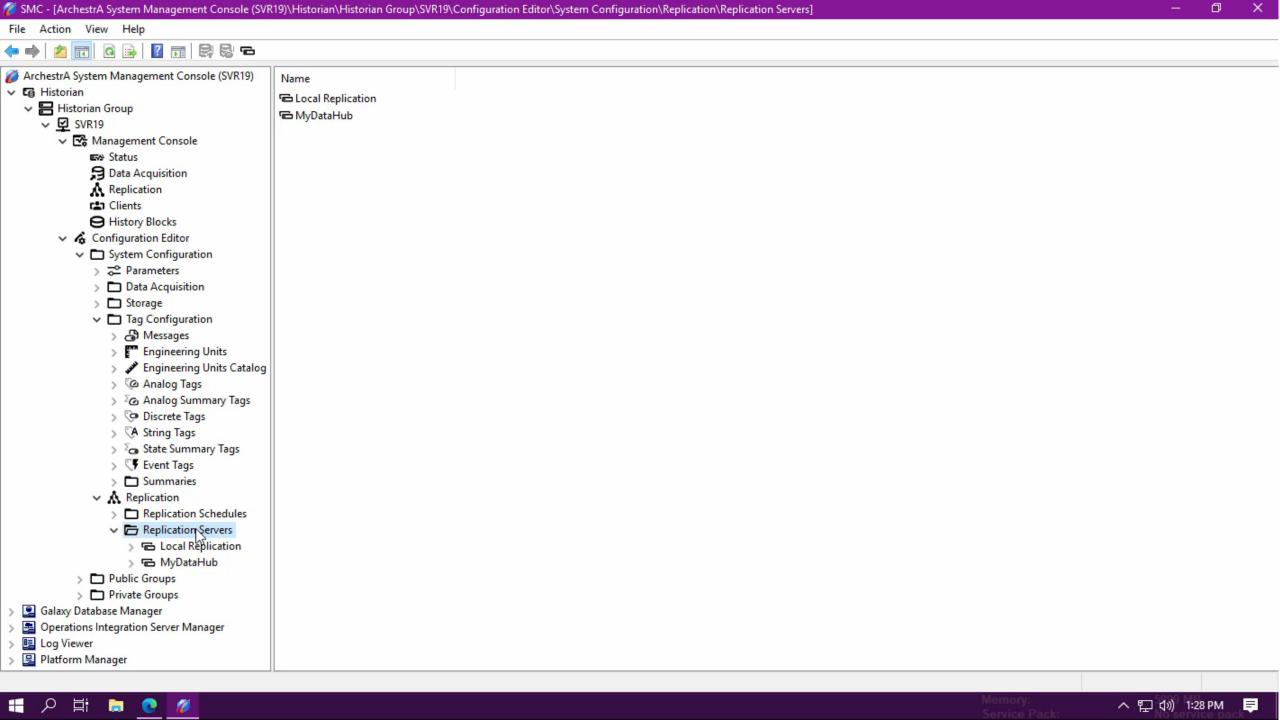


Deliver operations insights in real-time to anyone, anywhere



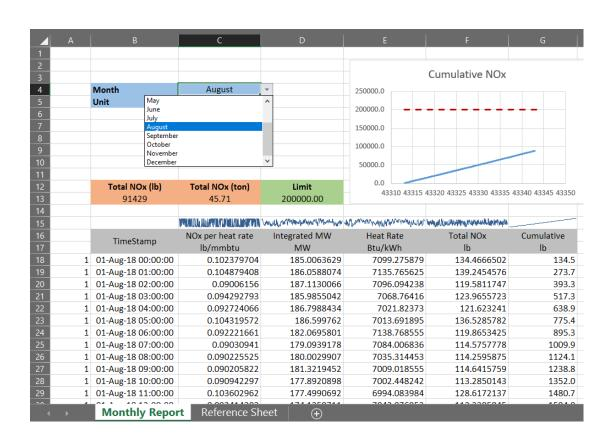
- Dynamic, real-time displays that update in seconds, not minutes
- View KPI's in Microsoft Excel or on any webbrowser enabled device
- Build dashboards or reports without requiring assistance from IT





PI DataLink: Deliver formatted data directly to Excel

- Create live, interactive, spreadsheet reports that easily compare and analyze assets
- Summarize years of historical data and view it alongside real-time data
- Make summary calculations and filter data
- Export from Microsoft Access to Microsoft Excel







PI Vision: Real-time data visualization for decision makers

- An easy to use, self-service,
 scalable visualization solution
- Dynamic displays
- Access real-time OT data from any device – phone, tablet, laptop, desktop
- Share real-time displays across your organization







THE RESERVE

AVEVA" PI Vision OMI App

This was that the providing IT blairs be recommended in some

WALAN